



IBM BladeCenter HS23

IBM Redbooks Product Guide

The IBM® BladeCenter® HS23 is a next-generation two-socket blade server running the Intel® Xeon® processor E5-2600 product family. With its industry-leading RAS features, energy efficiency, outstanding performance, flexible and scalable I/O, and complete systems management, HS23 offers a robust platform optimized for your mission-critical applications. Standard 30 mm single-wide form-factor protects your investments by providing compatibility with the IBM BladeCenter H, E, S, and HT chassis.

Suggested use: versatile platform to run a broad range of workloads, including infrastructure, virtualization, and enterprise applications.

Figure 1 shows the HS23.



Figure 1. IBM BladeCenter HS23

Did you know?

IBM BladeCenter HS23 is the first BladeCenter server that offers four integrated LAN ports: dual-port Gigabit Ethernet and dual-port 10Gb Ethernet with IBM Virtual Fabric capability. With Emulex 10GbE Virtual Fabric Adapter II for HS23 CFFh expansion card, HS23 scales up to 14 virtual NICs (vNICs) per single-wide blade server for a total of 18 I/O ports with the choice of Ethernet, Fibre Channel, SAS, iSCSI, and FCoE connectivity.

Key features

The IBM BladeCenter HS23 gives you the networking capacity that you need to manage your data center. The new Virtual Fabric capable integrated 10 GbE offers extreme speed, and the HS23 is designed with highly scalable I/O to give you a total of up to four 10 Gb physical ports that can be divided into up to 14 virtual ports, as well as the ability to run multiple I/O protocols (FCoE/iSCSI). Sixteen DIMM slots supporting up to 256 GB of DDR3 memory allow you to fit more and larger virtual machines per blade. In addition, the HS23 is backward-compatible with all BladeCenter chassis, including the original BladeCenter E. (Some configurations might have restrictions. See Table 5 for compatibility details.)

Availability and serviceability

The BladeCenter HS23 provides many features to simplify serviceability and increase system uptime:

- Dual independent power and signal connectors to the BladeCenter chassis midplane provide fault tolerance to increase uptime.
- The HS23 offers memory mirroring and memory rank sparing for redundancy in the event of a non-correctable memory failure.
- Tool-less cover removal provides easy access to upgrades and serviceable parts, such as CPU, memory, and adapter cards.
- The server offers hot-swap drives supporting integrated RAID 1 redundancy for data protection and greater system uptime.
- The power source independent light path diagnostics panel and individual light path LEDs quickly lead the technician to failed (or failing) components. This simplifies servicing, speeds up problem resolution, and helps improve system availability.
- The Predictive Failure Analysis (PFA) detects when system components (processors, memory, and hard disk drives) operate outside of standard thresholds and generates pro-active alerts in advance of possible failure, therefore increasing uptime.
- Solid-state drives (SSDs) offer significantly better reliability than traditional mechanical HDDs for greater uptime.
- Built-in Integrated Management Module II (IMM2) continuously monitors system parameters, triggers alerts, and performs recovering actions in case of failures to minimize downtime.
- Built-in diagnostics using Dynamic Systems Analysis (DSA) Preboot speeds up troubleshooting tasks to reduce service time.
- Three-year customer replaceable unit and onsite limited warranty, next business day 9x 5. Optional service upgrades are available.

Scalability and performance

The BladeCenter HS23 offers numerous features to boost performance, improve scalability, and reduce costs:

- The Intel Xeon processor E5-2600 product family improves productivity by offering superior system
 performance with up to 8-core processors and up to 3.0 GHz core speeds depending on the CPU's
 number of cores, up to 20 MB of L3 cache, and QPI interconnect links of up to 8 GT/s.
- Up to two processors, 16 cores, and 32 threads maximize the concurrent execution of multi-threaded applications.
- Intelligent and adaptive system performance with Intel Turbo Boost Technology 2.0 allows CPU cores
 to run at maximum speeds during peak workloads by temporarily going beyond processor TDP.

- Intel Hyper-Threading Technology boosts performance for multi-threaded applications by enabling simultaneous multi-threading within each processor core, up to two threads per core.
- Intel Virtualization Technology integrates hardware-level virtualization hooks that allow operating system vendors to better utilize the hardware for virtualization workloads.
- Intel Advanced Vector Extensions (AVT) significantly improve floating point performance for compute-intensive technical and scientific applications compared with Intel Xeon 5600 series processors.
- Up to 16 DDR3 ECC memory RDIMMs provide speeds up to 1600 MHz and a memory capacity of up to 256 GB. (See Table 7 for details.)
- The theoretical maximum memory bandwidth of the Intel Xeon processor E5 family is 51.6 GBps, which is 60% more than in the previous generation of Intel Xeon processors.
- The use of solid-state drives (SSDs) instead of or along with traditional spinning drives (HDDs) can significantly improve I/O performance. An SSD can support up to 100 times more I/O operations per second (IOPS) than a typical HDD.
- The HS23 scales to 18 I/O ports on a single-wide blade with integrated Gigabit Ethernet and 10 Gb
 Ethernet ports and optional expansion cards, offering the choice of Ethernet, Fibre Channel, SAS,
 iSCSI, and FCoE connectivity.
- The HS23 offers PCI Express 3.0 I/O expansion capabilities that improve the theoretical maximum bandwidth by 60% (8 GT/s per link), compared with the previous generation of PCI Express 2.0.
- With Intel Integrated I/O Technology, the PCI Express 3.0 controller is integrated into the Intel Xeon processor E5 family. This helps to dramatically reduce I/O latency and increase overall system performance.

Manageability and security

Powerful systems management features simplify local and remote management of the HS23:

- The HS23 includes an Integrated Management Module II (IMM2) to monitor server availability and perform remote management.
- Integrated industry-standard Unified Extensible Firmware Interface (UEFI) enables improved setup, configuration, and updates, and simplifies error handling.
- Integrated Trusted Platform Module (TPM) 1.2 support enables advanced cryptographic functionality, such as digital signatures and remote attestation.
- Industry-standard AES NI support for faster, stronger encryption.
- IBM Systems Director is included for proactive systems management. It offers comprehensive systems management tools that help to increase up-time, reduce costs, and improve productivity through advanced server management capabilities.
- Open Fabric Manager simplifies deployment of infrastructure connections by managing network and storage address assignments.
- IBM FastSetup simplifies, automates, and speeds up the deployment process from server power-up to production, making BladeCenter easier to manage, deploy, and maintain.
- Intel Execute Disable Bit functionality can help prevent certain classes of malicious buffer overflow attacks when combined with a supporting operating system.
- Intel Trusted Execution Technology provides enhanced security through hardware-based resistance to malicious software attacks, allowing an application to run in its own isolated space protected from all other software running on a system.

Energy efficiency

The HS23 offers the following energy-efficiency features to save energy, reduce operational costs, increase energy availability, and contribute to the green environment:

- Component-sharing design of the BladeCenter chassis provides ultimate power and cooling savings.
- The Intel Xeon processor E5-2600 product family offers significantly better performance over the previous generation while fitting into the same thermal design power (TDP) limits.
- Intel Intelligent Power Capability powers individual processor elements on and off as needed, to reduce power draw.
- Low-voltage Intel Xeon processors draw less energy to satisfy demands of power and thermally constrained data centers and telecommunication environments.
- Low-voltage 1.35 V DDR3 memory RDIMMs consume 15% less energy than 1.5 V DDR3 RDIMMs.
- Solid state drives (SSDs) consume as much as 80% less power than traditional spinning 2.5-inch HDDs.
- The HS23 uses hexagonal ventilation holes, a part of IBM Calibrated Vectored Cooling[™] technology. Hexagonal holes can be grouped more densely than round holes, providing more efficient airflow through the system.
- IBM Systems Director Active Energy Manager™ provides advanced power management features with actual real-time energy monitoring, reporting, and capping features.

Locations of key components and connectors

Figure 2 shows the front view of the server, indicating key components.




Figure 2. Front view of the IBM BladeCenter HS23

Figure 3 shows the top view of the server, indicating key components.

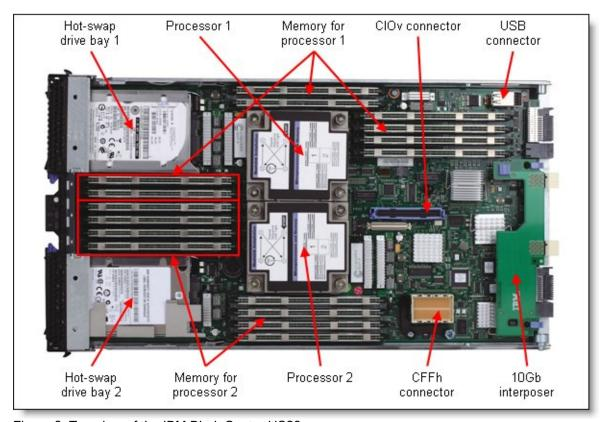


Figure 3. Top view of the IBM BladeCenter HS23

Figure 4 shows the bottom view of the IBM BladeCenter HS23 (contains light path diagnostics panel).

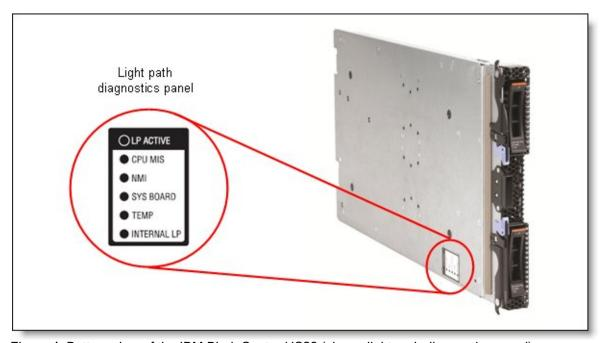


Figure 4. Bottom view of the IBM BladeCenter HS23 (shows light path diagnostics panel)

Standard specifications

Table 1 lists the standard specifications.

Table 1. Standard specifications (part 1)

Components	Specifications
Form factor	Single-wide (30 mm) blade server.
Chassis support	BladeCenter H, BladeCenter HT, BladeCenter S, BladeCenter E. (Some configurations might have restrictions. See Table 5 for compatibility details.)
Processor	Up to two Intel Xeon processor E5-2600 product family CPUs with eight-core (up to 2.7 GHz) or six-core (up to 2.9 GHz) or quad-core (up to 2.4 GHz) or dual-core (up to 3.0 GHz). Two QPI links up to 8.0 GT/s each. Up to 1600 MHz memory speed. Up to 20 MB L3 cache.
Chipset	Intel C600.
Memory	Up to 16 DDR3 DIMM sockets (8 DIMMs per processor) using Very Low Profile (VLP) DIMMs. Support for up to 1600 MHz memory speed depending on the processor. Four memory channels per processor (2 DIMMs per channel).
Memory maximums	Up to 256 GB with 16x 16 GB RDIMMs and two processors.
Memory protection	ECC, memory mirroring, and memory sparing.
Disk drive bays	Two 2.5" hot-swap SAS/SATA drive bays supporting SAS, SATA, and SSD drives.
Maximum internal storage	Up to 1.8 TB with 900 GB 2.5" SAS HDDs, or up to 2 TB with 1 TB 2.5" NL SAS HDDs, or up to 2 TB with 1 TB 2.5" SATA HDDs, or up to 512 GB with 256 GB 2.5" SATA SSDs. Intermix of SAS and SATA HDDs and SSDs is supported.
RAID support	RAID 0, 1, 1E, and 10 with integrated LSI SAS2004 controller.
Network interfaces	Two Gigabit Ethernet ports and two 10 Gb Ethernet ports with integrated Emulex BladeEngine 3 (BE3) controller.
PCI Expansion slots	One CIOv slot (PCle 3.0 x8) and one CFFh slot (PCle 3.0 x16). Two additional PCle 2.0 x8 standard form factor slots (slot 1 is full-height full-length, slot 2 is full-height half-length) with the optional PCl Express Gen 2 Expansion Blade II. One HS23 supports up to four PCle expansion blades (8 slots). Up to four optional GPU expansion blades with either NVIDIA Tesla M2090, M2075, or M2070Q graphics processing units.
Ports	One internal USB port (for embedded hypervisor).
Hot-swap components	Hard drives.
Systems management	UEFI, IBM Integrated Management Module II (IMM2) with Renesas SH7757 controller, Predictive Failure Analysis, light path diagnostics, Automatic Server Restart, IBM Systems Director, and IBM Systems Director Active Energy Manager, IBM ServerGuide.
Security features	Power-on password, administrator's password, Trusted Platform Module (TPM 1.2).

Table 1. Standard specifications (part 2)

Components	Specification
Video	Matrox G200eR2 video core with 16 MB video memory integrated into the IMM2. Maximum resolution is 1600x1200 at 75 Hz with 16 M colors (32 bits per pixel).
Operating systems supported	Microsoft Windows Server 2008 R2 and 2008, Red Hat Enterprise Linux 5 and 6 (x64), SUSE Linux Enterprise Server 10 and 11 (for AMD64/EM64T), VMware vSphere 5.
Limited warranty	3-year customer-replaceable unit and onsite limited warranty with 9x5/next business day response time.
Service and support	Optional service upgrades are available through IBM ServicePacs®: 4-hour or 2-hour response time, 8-hour fix time, 1-year or 2-year warranty extension, remote technical support for IBM hardware and selected IBM and third-party (Microsoft, Linux, VMware) software.
Dimensions	Height: 245 mm (9.7 in), width: 29 mm (1.14 in), depth: 446 mm (17.6 in).
Weight	Maximum configuration (single-wide blade): 5.4 kg (12 lb).

The IBM BladeCenter HS23 servers are shipped with the following items:

- Documentation CD
 Registration Flyer
 Statement of Limited Warranty
 Important Notices
- Technical Note Flyer

Standard models

Table 2 lists standard models.

Table 2. Standard models (part 1)

Model*	Intel Xeon processor** (2 max)	Memory (std / max)	RAID controller	Drive bays (used / max)	Disk drives	Standard Ethernet	I/O slots (used / max)
7875-A1x	1x Xeon E5-2603 4C 1.8GHz 10MB 1066MHz 80 W	1x 4 GB / 256 GB	Integrated SAS/SATA	0/2	Optional	2x 1Gb#	0/2
7875-A2x	1x Xeon E5-2609 4C 2.4GHz 10MB 1066MHz 80 W	4x 4 GB / 256 GB	Integrated SAS/SATA	0/2	Optional	2x 1Gb#	0/2
7875-B1x	1x Xeon E5-2620 6C 2.0GHz 15MB 1333MHz 95W	4x 4 GB / 256 GB	Integrated SAS/SATA	0/2	Optional	2x 1Gb 2x 10Gb	0/2
7875-B2x	1x Xeon E5-2640 6C 2.5GHz 15MB 1333MHz 95W	4x 4 GB / 256 GB	Integrated SAS/SATA	0/2	Optional	2x 1Gb 2x 10Gb	0/2
7875-B3x	1x Xeon E5-2630 6C 2.3GHz 15MB 1333MHz 95W	4x 4 GB / 256 GB	Integrated SAS/SATA	0/2	Optional	2x 1Gb 2x 10Gb	0/2
7875-C1x	1x Xeon E5-2650 8C 2.0GHz 20MB 1600MHz 95W	4x 4 GB / 256 GB	Integrated SAS/SATA	0/2	Optional	2x 1Gb 2x 10Gb	0/2
7875-C2x	1x Xeon E5-2660 8C 2.2GHz 20MB 1600MHz 95W	4x 4 GB / 256 GB	Integrated SAS/SATA	0/2	Optional	2x 1Gb 2x 10Gb	0/2

Table 2. Standard models (part 2)

Model*	Intel Xeon processor** (2 max)	Memory (std / max)	RAID controller	Drive bays (used / max)	Disk drives	Standard Ethernet	I/O slots (used / max)
7875-C3x	1x Xeon E5-2665 8C 2.4GHz 20MB 1600MHz 115W	4x 4 GB / 256 GB	Integrated SAS/SATA	0/2	Optional	2x 1Gb 2x 10Gb	0/2
7875-C4x	1x Xeon E5-2670 8C 2.6GHz 20MB 1600MHz 115W	4x 4 GB / 256 GB	Integrated SAS/SATA	0/2	Optional	2x 1Gb 2x 10Gb	0/2
7875-C5x	1x Xeon E5-2680 8C 2.7GHz 20MB 1600MHz 130W	4x 4 GB / 256 GB	Integrated SAS/SATA	0/2	Optional	2x 1Gb 2x 10Gb	0/2
7875-D1x	1x Xeon E5-2650L 8C 1.8GHz 20MB 1600MHz 70W	4x 4 GB / 256 GB	Integrated SAS/SATA	0/2	Optional	2x 1Gb 2x 10Gb	0/2
7875-F1x	1x Xeon E5-2648L 8C 1.8GHz 20MB 1600MHz 70W	4x 4GB / 256 GB	Integrated SAS/SATA	0/2	Optional	2x 1Gb 2x 10Gb	0/2
7875-G1x†§	1x Xeon E5-2630 6C 2.3GHz 15MB 1333MHz 95W	4x 4GB / 256 GB	Integrated SAS/SATA	0/2	Optional	2x 1Gb 4x 10Gb	1/2
7875-G2x†§	1x Xeon E5-2670 8C 2.6GHz 20MB 1600MHz 115W	4x 4 GB / 256 GB	Integrated SAS/SATA	0/2	Optional	2x 1Gb 4x 10Gb	1/2
7875-91x§‡	2x Xeon E5-2620 6C 2.0GHz 15MB 1333MHz 95W	16x 8GB / 256 GB	Integrated SAS/SATA	0/2	Optional	2x 1Gb 2x 10Gb	0/2
7875-92x§‡	2x Xeon E5-2650 8C 2.0GHz 20MB 1600MHz 95W	16x 8GB / 256 GB	Integrated SAS/SATA	0/2	Optional	2x 1Gb 2x 10Gb	0/2

^{*} x in the Machine Type Model (MTM) represents a country-specific letter (for example, the EMEA MTM is 7875A1G, and the US MTM is 7875A1U). Ask your local IBM representative for specifics.

Express models

Table 3 lists Express models.

Table 3. Express models

Model*	Intel Xeon processor** (2 max)	Memory (std / max)	RAID controller	Drive bays (used / max)	Disk drives	Standard Ethernet	I/O slots (used / max)
7875-E1x	2x Xeon E5-2620 6C 2.0GHz 15MB 1333MHz 95W	8x 4 GB / 256 GB	Integrated SAS/SATA	0/2	Optional	2x 1Gb 2x 10Gb	0/2
7875-E2x	2x Xeon E5-2630 6C 2.3GHz 15MB 1333MHz 95W	8x 8 GB / 256 GB	Integrated SAS/SATA	0/2	Optional	2x 1Gb 2x 10Gb	0/2
7875-E3x	2x Xeon E5-2670 8C 2.6GHz 20MB 1600MHz 115W	8x 8 GB / 256 GB	Integrated SAS/SATA	0/2	Optional	2x 1Gb 2x 10Gb	0/2

^{*} x in the MTM represents a country-specific letter (for example, the EMEA MTM is 86774TG, and the US MTM is 86774TU). Ask your local IBM representative for specifics.

^{**} Processor detail: Model, cores, core speed, L3 cache, memory speed, power.

[#] Supports 10Gb with the addition of the 10 Gb Interposer Card for IBM BladeCenter HS23, 94Y8550.

[†] These models ship standard with Emulex 10GbE VFA Advanced II for IBM BladeCenter HS23, 90Y9332.

[§] These models ship standard with IBM Virtual Fabric Advanced Software Upgrade (LOM), 90Y9310.

[‡] These models ship standard with IBM USB Memory Key for VMWare ESXi 5.0, 41Y8300.

^{**} Processor detail: Model, cores, core speed, L3 cache, memory speed, power.

Chassis support

The HS23 is supported in the various BladeCenter chassis listed in Table 4.

Table 4. Chassis support

Description	BC-E (8677)	BC-T	BC-S (8886)	BC-H (8852)		BC-HT DC (8740)
HS23 with 115W or 130W CPUs	No	No	Full	Some limits*	Full	Full
HS23 with up to 95W CPUs	Some limits*	No	Full	Some limits*	Full	Full

^{*} See Table 5 for details.

The number of HS23 servers supported in each chassis depends on the thermal design power of the processors used in the servers (Table 5). Table 5 uses the following conventions:

- A green cell means that the chassis can be filled with HS23 blade servers up to the maximum number of blade bays in the chassis (for example, 14 blades in the BladeCenter H).
- A yellow cell means that the maximum number of HS23 blades that the chassis can hold is fewer than
 the total available blade bays (for example, 12 in a BladeCenter E). Other bays in the chassis *must*remain empty. Consult the BladeCenter Interoperability Guide for specific details:
 http://ibm.com/support/entry/portal/docdisplay?Indocid=MIGR-5073016

Note: The HS23 is not supported in the BladeCenter E with power supplies smaller than 2000 W.

Table 5. Chassis support (detailed)

	Maximum number of HS23 servers supported in each chassis									
	BC-E wi (8677) (th AMM 14 bays)	BC-S (8886) (6	ВС	BC-H (models other than 4Tx) (14 bays)		BC-H (-4Tx) (14 bays)	BC-HT AC§ (8750)	BC-HT DC§ (8740)	
	2000 W	2320 W	bays)	2900W	supplies	2980W s	supplies**	2980W	(12 bays)	(12 bays)
CPU TDP*	power supplies	power supplies		Standard blowers	Enhanced blowers†	Standard blowers	Enhanced blowers†	Enhanced blowers†	bays	
Intel Xe	on proces	sors								
130W	None‡	None‡	6	None‡	14	None‡	14	14	12	12
115W	None‡	None‡	6	None‡	14	None‡	14	14	12	12
95W	None‡	None‡	6	None‡	14	None‡	14	14	12	12
80W	6+7	14	6	14	14	14	14	14	12	12
70W	None‡	None‡	6	None‡	14	None‡	14	14	12	12
60W	None‡	None‡	6	None‡	14	None‡	14	14	12	12
Intel Xe	Intel Xeon Embedded processors#									
95W	5+7	14	6	14	14	14	14	14	12	12
70W	14	14	6	14	14	14	14	14	12	12

^{*} Thermal Design Power.

^{**} IBM BladeCenter H 2980W AC Power Modules, 68Y6601 (standard in 4Tx, optional with all other BC-H models).

[†] IBM BladeCenter H Enhanced Cooling Modules, 68Y6650 (standard in 4Tx, optional with all other BC-H models).

[‡] Not supported

[#] Intel Xeon E5-2648L (70 W) and E5-2658 (95 W) are embedded processors used in HS23.

[§] Support shown is for non-NEBS environments.

Processor options

The HS23 supports the processor options listed in Table 6. The server supports one or two processors. Table 6 also shows which server models have each processor standard. If no corresponding *where used* model for a particular processor is listed, then this processor is available only through Configure to Order (CTO).

Table 6. Processor options

Part number	Intel Xeon processor description	Models where used
81Y9292	Intel Xeon Processor E5-2603 4C 1.8GHz 10MB 1066MHz 80 W	A1x
81Y9294	Intel Xeon Processor E5-2609 4C 2.4GHz 10MB 1066MHz 80 W	A2x
81Y9295	Intel Xeon Processor E5-2620 6C 2.0GHz 15MB 1333MHz 95W	B1x, 91x, E1x
94Y8572	Intel Xeon Processor E5-2630 6C 2.3GHz 15MB 1333MHz 95W	B3x, E2x, G1x
81Y9304	Intel Xeon Processor E5-2630L 6C 2.0GHz 15MB 1333MHz 60W	-
94Y8570	Intel Xeon Processor E5-2637 2C 3.0GHz 5MB 1600MHz 80W	-
94Y8571	Intel Xeon Processor E5-2640 6C 2.5GHz 15MB 1333MHz 95W	B2x
94Y8562*	Intel Xeon Processor E5-2648L 8C 1.8GHz 20MB 1600MHz 70W	F1x
81Y9298	Intel Xeon Processor E5-2650 8C 2.0GHz 20MB 1600MHz 95W	C1x, 92x
81Y9305	Intel Xeon Processor E5-2650L 8C 1.8GHz 20MB 1600MHz 70W	D1xy
94Y8565*	Intel Xeon Processor E5-2658 8C 2.1GHz 20MB 1600MHz 95W	-
81Y9299	Intel Xeon Processor E5-2660 8C 2.2GHz 20MB 1600MHz 95W	C2x
94Y8671	Intel Xeon Processor E5-2665 8C 2.4GHz 20MB 1600MHz 115W	C3x
81Y9302	Intel Xeon Processor E5-2667 6C 2.9GHz 15MB 1600MHz 130W	-
94Y8589	Intel Xeon Processor E5-2670 8C 2.6GHz 20MB 1600MHz 115W	C4x, E3x, G2x
81Y9300	Intel Xeon Processor E5-2680 8C 2.7GHz 20MB 1600MHz 130W	C5x

^{*} Note: Intel Xeon Embedded processors.

Memory options

IBM DDR3 memory is compatibility tested and tuned for optimal IBM System x® and BladeCenter performance and throughput. IBM memory specifications are integrated into the light path diagnostics for immediate system performance feedback and optimum system uptime. From a service and support standpoint, IBM memory automatically assumes the IBM system warranty, and IBM provides service and support worldwide.

The BladeCenter HS23 supports Very Low Profile (VLP) DDR3 memory RDIMMs. The server supports up to eight DIMMs when one processor is installed and up to 16 DIMMs when two processors are installed. Each processor has four memory channels, and there are two DIMMs per channel. The following rules apply when selecting the memory configuration:

- Mixing 1.5 V and 1.35 V DIMMs in the same server is supported. In such a case all DIMMs operate at 1.5 V.
- The maximum number of ranks supported per channel is eight.
- The maximum quantity of DIMMs that can be installed in the server depends on the number of CPUs, DIMM rank, and operating voltage, as shown in the "Max. gty supported" row in Table 7.
- All DIMMs in all CPU memory channels operate at the same speed, which is determined as the lowest value of:
 - Memory speed supported by specific CPU
 - Lowest maximum operating speed for the selected memory configuration that depends on rated speed, as shown under the "Max. operating speed" section in Table 7.

Table 7. Maximum memory speeds

DIMM type	RDIMM	_				
DIMM specification						
Rank	Single rank			Dual rank		
Rated speed	1333 MHz		1600 MHz	1333 MHz		1600 MHz
Rated voltage	1.35 V		1.5 V	1.35 V		1.5 V
Operating voltage	1.35 V	1.5 V	1.5 V	1.35 V	1.5 V	1.5 V
Max. qty supported*	16	16	16	16	16	16
Max. DIMM capacity	4 GB	4 GB	4 GB	16 GB	16 GB	8 GB
Max. memory capacity	64 GB	64 GB	64 GB	256 GB	256 GB	128 GB
Max. operating speed (MHz)						
1 DIMM per channel	1333	1333	1600	1333	1333	1600
2 DIMMs per channel	1333	1333	1600	1333	1333	1600

^{*} The maximum quantity supported is shown for two processors installed. When one processor is installed the maximum quantity supported is a half of that shown.

The following memory protection technologies are supported:

- ECC
- Memory mirroring
- Memory sparing (rank sparing)

If memory mirroring is used, then DIMMs must be installed in pairs (minimum of one pair per CPU), and both DIMMs in a pair must be identical in type and size. The effective memory available to the system is only half of that installed.

If memory sparing (rank sparing) is used, then DIMMs population order is the same as that for independent channel mode (the DIMMs can be installed without matching sizes). In rank sparing mode, one rank of a DIMM in each populated channel is reserved as spare memory. The size of a rank varies depending on the DIMMs installed.

Tables 8 lists memory options available for the HS23 server. DIMMs can be installed one at a time, but for performance reasons, install them in sets of four (one for each of the four memory channels).

Table 8. Memory options for the HS23

Part number	Description	Max qty support ed	Models where used				
1333 MHz DI	1333 MHz DIMMs						
46C0563	4 GB (1x 4 GB, 1Rx4, 1.35 V) PC3L-10600 CL9 ECC DDR3 1333 MHz VLP	16	-				
46C0564	4 GB (1x 4 GB, 2Rx8, 1.35 V) PC3L-10600 CL9 ECC DDR3 1333 MHz VLP	16	A1x, A2x, B1x, B2x, B3x, D1x, E1x, F1x, G1x				
46C0568	8 GB (1x 8 GB, 2Rx4, 1.35 V) PC3-10600 CL9 ECC DDR3 1333 MHz VLP	16	91x, E2x				
46C0599	16 GB (1x 16 GB, 2Rx4, 1.35 V) PC3L-10600 CL9 ECC DDR3 1333 MHz VLP	16	-				
1600 MHz DI	MMs						
90Y3147	4 GB (2Gb, 1Rx4, 1.5 V) PC3-12800 CL11 ECC DDR3 1600 MHz VLP RDIMM	16	-				
90Y3148	4 GB (2Gb, 2Rx8, 1.5 V) PC3-12800 CL11 ECC DDR3 1600 MHz VLP RDIMM	16	C1x, C2x, C3x, C4x, C5x, G2x				
90Y3149	8 GB (2Gb, 2Rx4, 1.5 V) PC3-12800 CL11 ECC DDR3 1600 MHz VLP RDIMM	16	92x, E3x				

Internal disk storage options

The HS23 server has two hot-swap drive bays accessible from the front of the blade server. These bays are connected to the integrated 4-port LSI SAS2004 6 Gbps SAS/SATA RAID-on-Chip (ROC) controller.

The integrated LSI SAS2004 ROC has the following features:

- Four-port controller with 6 Gbps throughput per port
- PCle x4 Gen 2 host interface
- Two SAS ports routed internally to the two hot-swap drive bays
- Two ports can be routed externally to the chassis I/O bays 3 and 4 with SAS Connectivity Card (CIOv)
- Supports RAID levels 0 (Integrated Striping), 1 (Integrated Mirroring), 10 (Integrated Mirroring and Striping), and 1E (Integrated Mirroring Enhanced)
- Supports up to 14 drives (up to 12 integrated RAID drives and up to two hot-spare drives) for integrated RAID configurations
- Supports up to 10 integrated RAID drives per integrated volume
- Supports up to two integrated volumes
- Supports volumes greater than 2 TB for RAID 0, 10, and 1E

- Supports SAS and SATA HDDs and SSDs
- Supports connectivity to the EXP2500 series and EXP3000 storage expansion enclosures
- Support connectivity to the tape drives and external storage systems

Table 9 lists the hard drive options that are available for internal storage.

Table 9. Disk drive options for internal disk storage

Part number	Description	Maximum quantity supported					
SAS HDDs	SAS HDDs						
90Y8926	IBM 146GB 15K 6Gbps SAS 2.5" SFF G2HS HDD	2					
90Y8877	IBM 300GB 10K 6Gbps SAS 2.5" SFF G2HS HDD	2					
81Y9670	IBM 300GB 15K 6Gbps SAS 2.5" Slim-HS HDD	2					
90Y8872	IBM 600GB 10K 6Gbps SAS 2.5" SFF G2HS HDD	2					
81Y9650	IBM 900GB 10K 6Gbps SAS 2.5" Slim-HS HDD	2					
NL SAS HDDs							
90Y8953	IBM 500GB 7.2K 6Gbps NL SAS 2.5" SFF G2HS HDD	2					
81Y9690	IBM 1TB 7.2K 6Gbps NL SAS 2.5" SFF Slim-HS HDD	2					
SATA HDDs							
81Y9722	IBM 250GB 7.2K 6Gbps SATA 2.5" SFF Slim-HS HDD	2					
81Y9726	IBM 500GB 7.2K 6Gbps SATA 2.5" SFF Slim-HS HDD	2					
81Y9730	IBM 1TB 7.2K 6Gbps SATA 2.5" SFF Slim-HS HDD	2					
SATA SSDs							
43W7718	IBM 200GB SATA 2.5" SFF Slim-HS SSD	2					
90Y8648	IBM 128GB SATA 2.5" SFF HS SSD	2					
90Y8643	IBM 256GB SATA 2.5" SFF HS SSD	2					

Internal tape drives

The server does not support an internal tape drive. However, it can be attached to external tape drives using SAS or Fibre Channel connectivity (Table 25).

Optical drives

The server does not support an optical drive option. However, it does interface to the optical drive installed in the BladeCenter chassis media tray if one is installed there.

I/O expansion options

The HS23 server offers the following PCI Express 3.0 slots:

CIOv expansion slot: PCle 3.0 x8
CFFh expansion slot: PCle 3.0 x16

The CIOv I/O expansion connector provides I/O connections through the midplane of the chassis to modules located in bays 3 and 4 of a supported BladeCenter chassis. The CFFh I/O expansion connector provides I/O connections to high-speed switch modules that are located in bays 7, 8, 9, and 10 of a BladeCenter H or BladeCenter HT chassis, or to switch bay 2 in a BladeCenter S chassis.

The HS23 optionally supports the PCI Express Gen 2 Expansion Blade II. The expansion blade provides the capability to attach selected PCI Express cards to the HS23. This capability is ideal for many applications that require special telecommunications network interfaces or hardware acceleration using a PCI Express card (Table 10).

The expansion blade provides one full-height and full-length PCI Express x16 (x8-wired) Gen 2 slot and one full-height and half-length PCI Express x16 (x8-wired) Gen 2 slot with a maximum power usage of 75 watts for each slot. It integrates PCI Express card support capability into the BladeCenter architecture. Up to four expansion blades can be attached to an HS23. Each expansion blade occupies a bay in the BladeCenter chassis.

Table 10. PCIe expansion blades

Part number	Description	Maximum quantity supported
68Y7484	IBM BladeCenter PCI Express Gen 2 Expansion Blade II	4

The HS23 server optionally supports GPU Expansion Blade expansion units. This capability is ideal for many applications written to take advantage of acceleration and visualization performance advantages that are offered in general-purpose computing on GPUs. This product ships integrated with one NVIDIA Tesla M2090, one NVIDIA Tesla M2075, or one NVIDIA Tesla M2070Q GPU.

The stacking capability of the IBM BladeCenter GPU Expansion Blade II allows you to connect up to four of them to a single blade server. In addition, you can still use a CFFh I/O expansion card adapter by installing it in the top-most expansion blade.

Table 11 lists the ordering information for the IBM BladeCenter GPU Expansion Blade II variants.

Table 11. GPU expansion blades

Part number	Description	Maximum quantity supported
00D6881	IBM BladeCenter GPU Expansion Blade II with NVIDIA Tesla M2090	4
68Y7478	IBM BladeCenter GPU Expansion Blade II with NVIDIA Tesla M2075	4
68Y7479	IBM BladeCenter GPU Expansion Blade II with NVIDIA Tesla M2070Q	4

Network adapters

The HS23 offers two integrated Gigabit Ethernet ports and two integrated 10 Gb Ethernet ports with the integrated Emulex BladeEngine 3 (BE3) controller. Two Gigabit Ethernet ports are routed to the chassis I/O bays 1 and 2, and two 10 Gb Ethernet ports are routed to the chassis I/O bays 7 and 9 using either 10Gb LOM Interposer Card or Emulex Virtual Fabric Adapter II for HS23.

The integrated BE3 4-port NIC has the following features:

- Two Gigabit Ethernet ports and two 10 Gb Ethernet ports (1 Gb and 10 Gb auto-negotiation).
- Full-duplex (FDX) capability.
- 10 Gb ports operate in either a virtual NIC (vNIC) or physical NIC (pNIC) mode:
 - vNIC mode: Up to six vNICs (up to three vNICs per one 10 Gb port)
 - Virtual Fabric mode or Switch Independent operational mode.
 - Virtual port bandwidth allocation in 100 Mbps increments.
 - Up to two vNICs can be configured as an iSCSI or FCoE vNICs (one per port) with optional Advanced Upgrade (90Y9310).
 - pNIC mode: dual-port 1/10 Gb Ethernet adapter
- IPv4/IPv6 offload:
 - TCP, UDP checksum offload
 - Large send offload (LSO)
 - Large receive offload (LRO)
 - Receive side scaling (RSS)
- IPv4 TCP Chimney Offload.
- IEEE 802.1Q VLAN tagging.
- VLAN insertion and extraction.
- Jumbo frames up to 9000 bytes.
- Load balancing and failover teaming support, including adapter fault tolerance (AFT), switch fault tolerance (SFT), adaptive load balancing (ALB), and IEEE 802.3ad.
- Enhanced Ethernet (draft) support:
 - Enhanced Transmission Selection (ETS) (P802.1Qaz)
 - Priority-based Flow Control (PFC) (P802.1Qbb)
 - Data Center Bridging eXchange Protocol (DCBX) (P802.1Qaz)
- Supports Serial over LAN (SoL) and concurrent KVM (cKVM).
- Preboot Execution Environment (PXE) support .
- Wake On LAN support.
- PCle x8 Gen 2 host interface.
- Message Signal Interrupt (MSI-X) support.

Table 12 lists additional supported network adapters and upgrades.

Table 12. Network adapters

Part number	Description	Slots supported	Maximum supported	
Virtual Fab	ric Adapters and Upgrades			
81Y3133	Broadcom 2-port 10Gb Virtual Fabric Adapter	CFFh	1	
90Y9310	IBM Virtual Fabric Advanced Software Upgrade (LOM)	(License only)	1	
81Y3120	Emulex 10GbE Virtual Fabric Adapter II for HS23	CFFh†	1	
90Y9350	Virtual Fabric Advanced FOD Upgrade	(License only)	1	
90Y9332	Emulex 10GbE Virtual Fabric Adapter Advanced II for HS23	CFFh†	1	
Converged	Converged Network Adapters			
81Y1650	Brocade 2 port 10GbE Converged Network Adapter (CFFh)	CFFh	1	
42C1830	QLogic 2-pt 10Gb Converged Network Adapter (CFFh)	CFFh	1	
10 Gb Ethe	ernet			
94Y8550	10Gb LOM Interposer Card	Dedicated connector*	1	
46M6168	Broadcom 10Gb Gen2 2-port Ethernet Expansion Card (CFFh)	CFFh	1	
46M6164	Broadcom 10Gb Gen2 4-port Ethernet Expansion Card (CFFh)	CFFh	1	
42C1810	Intel 10Gb 2-port Ethernet Expansion Card CFFh	CFFh	1	
90Y3570	Mellanox 2-port 10Gb Enet Expansion Card (CFFh)	CFFh	1	
1 Gb Ethernet				
44W4479	2/4 Port Ethernet Expansion Card (CFFh)	CFFh	1	
44W4475	Ethernet Expansion Card (CIOv)	CIOv	1	
InfiniBand				
46M6001	2-port 40Gb InfiniBand Expansion Card (CFFh)	CFFh	1	

[†] With Emulex Virtual Fabrics Adapters II for HS23 installed in a blade server, two 10 Gb Ethernet ports on the adapter itself are routed to the chassis I/O bays 8 and 10 (unlike other CFFh cards), and two 10 Gb Ethernet ports integrated on a blade itself are routed to the chassis I/O bays 7 and 9.

^{*} While the 10Gb LOM Interposer card does not consume a CFFh slot, you have to remove it if you plan to install a CFFh expansion card.

Storage host bus adapters

Table 13 lists storage HBAs supported by the HS23 server.

Table 13. Storage adapters

Part number	Description	Slots supported	Max quantity supported
Fibre Channel			
46M6140	Emulex 8Gb Fibre Channel Expansion Card (CIOv)	CIOv	1
44X1940	QLogic Eth and 8Gb Fibre Channel Exp Card (CFFh)	CFFh	1
44X1945	Qlogic 8Gb Fibre Channel Expansion Card (ClOv)	CIOv	1
46M6065	QLogic 4Gb Fibre Channel Expansion Card (CIOv)	CIOv	1
SAS			
43W4068	SAS Connectivity Card (CIOv)	CIOv	1

PCIe SSD adapters

The HS23 server supports the High IOPS SSD adapters listed in Table 14. The adapters must be installed in an IBM BladeCenter PCI Express Gen 2 Expansion Blade II.

Table 14. SSD adapters

Part number	Description	Slots supported	Max quantity
46M0878	IBM 320GB High IOPS SD Class SSD PCle Adapter	PCI Express Gen 2 Expansion Blade II (68Y7484)	2

For information about this adapter, see the *IBM High IOPS SSD PCIe Adapters* at-a-glance guide: http://www.redbooks.ibm.com/abstracts/tips0729.html?Open

Power supplies

Server power is derived from the power supplies installed in the BladeCenter chassis. There are no server options regarding power supplies.

Integrated virtualization

The server supports VMware ESXi installed on a USB memory key. The key is installed in a USB socket inside the server. Table 15 lists the virtualization options.

Table 15. Virtualization options

Part number	Description	Max quantity supported
41Y8298	IBM Blank USB Memory Key for VMWare ESXi Downloads	1
41Y8300	IBM USB Memory Key for VMWare ESXi 5.0	1

Remote management

The server contains an IBM Integrated Management Module II (IMM2), which is based on the Renesas SH7757 chip, and interfaces with the advanced management module in the BladeCenter chassis. The combination of these provides advanced service-processor control, monitoring, and an alerting function. If an environmental condition exceeds a threshold or if a system component fails, LEDs on the system board are lit to help you diagnose the problem, the error is recorded in the event log, and you are alerted to the problem. A virtual presence capability comes standard for remote server management.

Remote server management is provided through industry-standard interfaces:

- Intelligent Platform Management Interface (IPMI) Version 2.0
- Simple Network Management Protocol (SNMP) Version 3
- Common Information Model (CIM)
- Web browser

The server also supports virtual media and remote control features, which provide the following functions:

- Remotely viewing video with graphics resolutions up to 1600x1200 at 75 Hz with up to 23 bits per pixel, regardless of the system state
- Remotely accessing the server using the keyboard and mouse from a remote client
- Mapping the CD or DVD drive, diskette drive, and USB flash drive on a remote client, and mapping ISO and diskette image files as virtual drives that are available for use by the server
- Uploading a diskette image to the IMM2 memory and mapping it to the server as a virtual drive
- Capturing blue-screen errors

Supported operating systems

The server supports the following operating systems:

- Microsoft Windows Server 2008 R2
- Microsoft Windows Server 2008, Datacenter x86 Edition
- Microsoft Windows Server 2008, Datacenter x64 Edition
- Microsoft Windows Server 2008, Enterprise x86 Edition
- Microsoft Windows Server 2008, Enterprise x64 Edition
- Microsoft Windows Server 2008 HPC Edition
- Microsoft Windows Server 2008, Standard x86 Edition
- Microsoft Windows Server 2008, Standard x64 Edition
- Microsoft Windows Server 2008. Web x86 Edition
- Microsoft Windows Server 2008, Web x64 Edition
- Windows Small Business Server 2008 Premium Edition
- Windows Small Business Server 2008 Standard Edition
- SUSE LINUX Enterprise Server 10 for AMD64/EM64T
- SUSE LINUX Enterprise Server 11 for AMD64/EM64T
- SUSE LINUX Enterprise Server 11 with Xen for AMD64/EM64T
- Red Hat Enterprise Linux 5 Server x64 Edition
- Red Hat Enterprise Linux 5 Server with Xen x64 Edition
- Red Hat Enterprise Linux 6 Server Edition
- Red Hat Enterprise Linux 6 Server x64 Edition
- VMware vSphere 5

See the IBM ServerProven® website for the latest information about the specific versions and service levels supported and any other prerequisites:

http://www.ibm.com/systems/info/x86servers/serverproven/compat/us/nos/matrix.shtml

Physical specifications

Dimensions and weight (approximate, for single-wide blade):

- Height: 245 mm (9.7 in)
 Depth: 446 mm (17.6 in)
 Width: 29 mm (1.14 in)
- Maximum weight: 5.4 kg (12 lb)

Shipping dimensions and weight (approximate, for single-wide blade):

Height: 330 mm (13.0 in)
Depth: 600 mm (23.5 in)
Width: 165 mm (6.5 in)
Weight: 4.2 kg (9.4 lb)

Supported environment:

- Air temperature
 - Server on:
 - 10 to 35 °C (50 to 95 °F); altitude: 0 to 914 m (0 to 3,000 ft)
 - 10 to 32 °C (50 to 89.6 °F); altitude: 914 to 2133 m (3,000 to 7,000 ft)
 - Server off: 10 to 43 °C (50 to 109.4 °F)
 Shipment: -40 to +60 °C (-40 to 140 °F)
- Humidity

Server on: 8 to 80%Server off: 8 to 80%

Warranty options

The BladeCenter HS23 has a three-year on-site warranty with 9x5 next-business-day terms. IBM offers the warranty service upgrades through IBM ServicePac®, discussed in this section. The IBM ServicePac is a series of prepackaged warranty maintenance upgrades and post-warranty maintenance agreements with a well-defined scope of services, including service hours, response time, term of service, and service agreement terms and conditions.

IBM ServicePac offerings are country-specific, that is, each country might have its own service types, service levels, response times, and terms and conditions. Not all covered types of ServicePac might be available in a particular country. For more information about IBM ServicePac offerings available in your country visit the IBM ServicePac Product Selector at

https://www-304.ibm.com/sales/gss/download/spst/servicepac.

Table 16 explains warranty service definitions in more detail.

Table 16. Warranty service definitions

Term	Description
IBM on-site repair (IOR)	A service technician will come to the server's location for equipment repair.
24x7x2 hour	A service technician is scheduled to arrive at your customer's location within two hours after remote problem determination is completed. We provide 24-hour service, every day, including IBM holidays.
24x7x4 hour	A service technician is scheduled to arrive at your customer's location within four hours after remote problem determination is completed. We provide 24-hour service, every day, including IBM holidays.
9x5x4 hour	A service technician is scheduled to arrive at your customer's location within four business hours after remote problem determination is completed. We provide service from 8:00 a.m. to 5:00 p.m. in the customer's local time zone, Monday through Friday, excluding IBM holidays. If after 1:00 p.m. it is determined that on-site service is required, the customer can expect the service technician to arrive the morning of the following business day. For noncritical service requests, a service technician will arrive by the end of the following business day.
9x5 next business day	A service technician is scheduled to arrive at your customer's location on the business day after we receive your call, following remote problem determination. We provide service from 8:00 a.m. to 5:00 p.m. in the customer's local time zone, Monday through Friday, excluding IBM holidays.

In general, these are the types of IBM ServicePacs:

- Warranty and maintenance service upgrades
 - One, two, three, four, or five years of 9x5 or 24x7 service coverage
 - On-site repair from the next business day to four or two hours
 - One or two years of warranty extension
- Remote technical support services
 - One or three years with 24x7 coverage (severity 1) or 9-5 next business day for all severities
 - Installation and startup support for System x servers
 - Remote technical support for System x servers
 - Software support Support Line
 - Microsoft or Linux software
 - VMWare
 - IBM Director

Regulatory compliance

The server conforms to the following standards:

- FCC Verified to comply with Part 15 of the FCC Rules, Class A
- Canada ICES-003, issue 4, Class A
- UL/IEC 60950-1
- CSA C22.2 No. 60950-1-03
- Japan VCCI, Class A
- Australia/New Zealand AS/NZS CISPR 22:2006, Class A
- IEC 60950-1(CB Certificate and CB Test Report)
- Taiwan BSMI CNS13438, Class A
- Korea KN22, Class A; KN24
- Russia/GOST ME01, IEC-60950-1, GOST R 51318.22-99, GOST R 51318.24-99, GOST R 51317.3.2-2006, GOST R 51317.3.3-99
- IEC 60950-1 (CB Certificate and CB Test Report)

- CE Mark (EN55022 Class A, EN60950-1, EN55024, EN61000-3-2, EN61000-3-3)
- CISPR 22, Class A

External disk storage expansion

SAS Connectivity Modules (one or two) must be installed into the chassis to support external disk storage expansion. Table 17 lists the SAS Connectivity Module.

Table 17. SAS Connectivity Modules

Part number	•	Maximum quantity supported per one chassis
39Y9195	SAS Connectivity Module	2

The external disk storage expansion enclosures listed in Table 18 are supported with HS23.

Table 18. External storage expansion enclosures

Part number	Description	Maximum quantity supported per one blade server
172701X	IBM System Storage® EXP3000	1
174712X	IBM System Storage EXP2512 Express	1
174724X	IBM System Storage EXP2524 Express	1

Table 19 lists the drives supported by EXP3000 external expansion enclosures.

Table 19. Drive options for EXP3000 external expansion enclosures

Part number	Description	Maximum quantity supported per one enclosure	
SATA 3.5" HDDs			
43W7630	IBM 1 TB 7200 Dual Port SATA 3.5" HS HDD	12	
49Y1940	IBM 2 TB 7200 Dual Port SATA 3.5" HS HDD	12	
SAS 3.5" HDDs	SAS 3.5" HDDs		
44W2234	IBM 300 GB 15K 6 Gbps SAS 3.5" Hot-Swap HDD	12	
44W2239	IBM 450 GB 15K 6 Gbps SAS 3.5" Hot-Swap HDD	12	
44W2244	IBM 600 GB 15K 6 Gbps SAS 3.5" Hot-Swap HDD	12	

Table 20 lists the drives supported by EXP2512 external expansion enclosures.

Table 20. Drive options for EXP2512 external expansion enclosures

Part number	Description	Maximum quantity supported per one enclosure	
NL SAS 3.5" HDE	Os		
49Y1903	1TB 7,200 rpm 6Gb SAS NL 3.5" HDD	12	
49Y1902	2TB 7,200 rpm 6Gb SAS NL 3.5" HDD	12	
90Y8720	3TB 7,200 rpm 6Gb SAS NL 3.5" HDD	12	
SAS 3.5" HDDs	SAS 3.5" HDDs		
49Y1899	300GB 15,000 rpm 6Gb SAS 3.5" HDD	12	
49Y1900	450GB 15,000 rpm 6Gb SAS 3.5" HDD	12	
49Y1901	600GB 15,000 rpm 6Gb SAS 3.5" HDD	12	

Table 21 lists the hard disk drives supported by EXP2524 external expansion enclosures.

Table 21. Drive options for EXP2524 external expansion enclosures

Part number	Description	Maximum quantity supported per one enclosure*		
NL SAS 2.5" HDE	NL SAS 2.5" HDDs			
49Y1898	500GB 7,200 rpm 6Gb SAS NL 2.5" HDD	12		
81Y9952	1TB 7,200 rpm 6Gb SAS NL 2.5" HDD	12		
SAS 2.5" HDDs				
49Y1896	146GB 15,000 rpm 6Gb SAS 2.5" HDD	12		
49Y1895	300GB 10,000 rpm 6Gb SAS 2.5" HDD	12		
81Y9944	300GB 15,000 rpm 6Gb SAS 2.5" HDD	12		
81Y9596	600GB 10,000 rpm 6Gb SAS 2.5" HDD	12		
81Y9948	900GB 10,000 rpm 6Gb SAS 2.5" HDD	12		
SAS 2.5" SSDs				
81Y9956	200GB 2.5" SAS SSD	12		
81Y9960	400GB 2.5" SAS SSD	12		

^{*} Note: While the maximum number of drives supported by EXP2524 is 24, the integrated LSI SAS2004 ROC controller supports up to 14 drives in a RAID configuration. Blade server hosts two internal drives, therefore limiting the number of drives in one EXP2524 to 12.

The external expansion enclosures are supported by the integrated LSI SAS2004 ROC controller together with the SAS connectivity card installed in the CIOv slot of the blade server. Table 22 lists the connectivity card.

Table 22. SAS connectivity card for external storage expansion enclosures

Part number	·	Maximum quantity supported
43W4068	SAS Connectivity Card (CIOv)	1

The external SAS cables listed in the Table 23 are supported with external expansion enclosures connected to SAS Connectivity Modules.

Table 23. External SAS cables for external storage expansion enclosures

Part number	Description	Maximum quantity supported per enclosure
39R6531	IBM 3 m SAS Cable	1
39R6529	IBM 1 m SAS Cable	1

External disk storage systems

Table 24 lists the external storage systems that are supported by HS23 and that can be ordered through the System x sales channel. The HS23 blade might support other IBM disk systems that are not listed in this table. Refer to the IBM System Storage® Interoperability Center for further information.

Table 24. External disk storage systems

Part number	Description
1746A2D	IBM System Storage DS3512 Express Dual Controller Storage System
1746A2S	IBM System Storage DS3512 Express Single Controller Storage System
1746A4D	IBM System Storage DS3524 Express Dual Controller Storage System
1746A4S	IBM System Storage DS3524 Express Single Controller Storage System
181494H	IBM System Storage DS3950 Model 94
181498H	IBM System Storage DS3950 Model 98
181492H	IBM System Storage EXP395 Expansion Unit
1746A2E	IBM System Storage EXP3512 Express Storage™ Expansion Unit
1746A4E	IBM System Storage EXP3524 Express Storage Expansion Unit

External backup units

The server supports the external backup attachment options listed in Table 25.

Table 25. External backup options (part 1)

Part number	Description	
External tape expansion enclosures for internal tape drives		
87651UX	1U Tape Drive Enclosure	
8767HHX	Half High Tape Drive Enclosure	
87651NX	1U Tape Drive Enclosure (with Nema 5-15P LineCord)	
8767HNX	Half High Tape Drive Enclosure (with Nema 5-15P LineCord)	
Tape enclosure adapters (with cables)		
44E8869	USB Enclosure Adapter Kit	
40K2599	SAS Enclosure Adapter Kit	
Internal backup drives supported by external tape enclosures		
46C5364	IBM RDX Removable Hard Disk Storage System - Internal USB 160 GB Bundle	
46C5387	IBM RDX Removable Hard Disk Storage System - Internal USB 320 GB Bundle	
46C5388	IBM RDX Removable Hard Disk Storage System - Internal USB 500 GB Bundle	
46C5399	IBM DDS Generation 5 USB Tape Drive	
39M5636	IBM DDS Generation 6 USB Tape Drive	
43W8478	IBM Half High LTO Gen 3 SAS Tape Drive	
44E8895	IBM Half High LTO Gen 4 SAS Tape Drive	
49Y9898	IBM Half High LTO Gen 5 Internal SAS Tape Drive	

Table 25. External tape options (part 2)

Part number	Description	
External backup units*		
362516X	IBM RDX Removable Hard Disk Storage System - External USB 160 GB Bundle	
362532X	IBM RDX Removable Hard Disk Storage System - External USB 320 GB Bundle	
362550X	IBM RDX Removable Hard Disk Storage System - External USB 500 GB Bundle	
3628L3X	IBM Half High LTO Gen 3 External SAS Tape Drive (with US line cord)	
3628L4X	IBM Half High LTO Gen 4 External SAS Tape Drive (with US line cord)	
3628L5X	IBM Half High LTO Gen 5 External SAS Tape Drive (with US line cord)	
3628N3X	IBM Half High LTO Gen 3 External SAS Tape Drive (without line cord)	
3628N4X	IBM Half High LTO Gen 4 External SAS Tape Drive (without line cord)	
3628N5X	IBM Half High LTO Gen 5 External SAS Tape Drive (without line cord)	
3580S3V	System Storage TS2230 Tape Drive Express Model H3V	
3580S4V	System Storage TS2240 Tape Drive Express Model H4V	
3580S5E	System Storage TS2250 Tape Drive Express Model H5S	
3580S5X	System Storage TS2350 Tape Drive Express Model S53	
3572S4R	TS2900 Tape Library with LTO4 HH SAS drive and rack mount kit	
3572S5R	TS2900 Tape Library with LTO5 HH SAS drive and rack mount kit	
35732UL	TS3100 Tape Library Model L2U Driveless	
35734UL	TS3200 Tape Library Model L4U Driveless	
46X2682†	LTO Ultrium 5 Fibre Channel Drive	
46X2683†	LTO Ultrium 5 SAS Drive Sled	
46X2684†	LTO Ultrium 5 Half High Fibre Drive Sled	
46X2685†	LTO Ultrium 5 Half High SAS Drive Sled	
46X6912†	LTO Ultrium 4 Half High Fibre Channel Drive Sled	
46X7117†	LTO Ultrium 4 Half High SAS DriveV2 Sled	
46X7122†	LTO Ultrium 3 Half High SAS DriveV2 Sled	

^{*} Note: The external tape drives listed can be ordered through the System x sales channel. The server might support other IBM tape drives that are not listed in this table. Refer to IBM System Storage Interoperability Center for further information.

[†] Note: These part numbers are the tape drives options for 35732UL and 35734UL.

Related publications and links

For more information, see the following resources:

- IBM US Announcement Letter http://ibm.com/common/ssi/cgi-bin/ssialias?infotype=dd&subtype=ca&&htmlfid=897/ENUS112-044
- IBM BladeCenter HS23 product page http://ibm.com/systems/bladecenter/hardware/servers/hs23
- IBM BladeCenter Information Center http://publib.boulder.ibm.com/infocenter/bladectr/documentation
- IBM BladeCenter HS23 Installation and User's Guide http://ibm.com/support
- IBM BladeCenter HS23 Problem Determination and Service Guide http://ibm.com/support
- ServerProven hardware compatibility page for the HS23 http://ibm.com/systems/info/x86servers/serverproven/compat/us/blade/7875.html
- ServerProven compatibility page for operating system support http://ibm.com/systems/info/x86servers/serverproven/compat/us/nos/ematrix.shtml
- BladeCenter Interoperability Guide http://www.ibm.com/support/docview.wss?uid=psg1MIGR-5073016
- IBM Redbooks® Product Guides for IBM BladeCenter servers and options http://www.redbooks.ibm.com/portals/bladecenter?Open&page=pgbycat
- Configuration and Option Guide http://www.ibm.com/systems/xbc/cog/
- xRef IBM System x Reference Sheets http://www.redbooks.ibm.com/xref
- IBM System x Support Portal http://ibm.com/support/entry/portal/ http://ibm.com/support/entry/portal/Downloads/Hardware/Systems/BladeCenter/BladeCenter_HS23
- IBM System Storage Interoperation Center http://www.ibm.com/systems/support/storage/ssic

Notices

This information was developed for products and services offered in the U.S.A.

IBM may not offer the products, services, or features discussed in this document in other countries. Consult your local IBM representative for information on the products and services currently available in your area. Any reference to an IBM product, program, or service is not intended to state or imply that only that IBM product, program, or service may be used. Any functionally equivalent product, program, or service that does not infringe any IBM intellectual property right may be used instead. However, it is the user's responsibility to evaluate and verify the operation of any non-IBM product, program, or service. IBM may have patents or pending patent applications covering subject matter described in this document. The furnishing of this document does not give you any license to these patents. You can send license inquiries, in writing, to:

IBM Director of Licensing, IBM Corporation, North Castle Drive, Armonk, NY 10504-1785 U.S.A.

The following paragraph does not apply to the United Kingdom or any other country where such provisions are inconsistent with local law: INTERNATIONAL BUSINESS MACHINES CORPORATION PROVIDES THIS PUBLICATION "AS IS" WITHOUT WARRANTY OF ANY KIND, EITHER EXPRESS OR IMPLIED, INCLUDING, BUT NOT LIMITED TO, THE IMPLIED WARRANTIES OF NON-INFRINGEMENT, MERCHANTABILITY OR FITNESS FOR A PARTICULAR PURPOSE. Some states do not allow disclaimer of express or implied warranties in certain transactions, therefore, this statement may not apply to you. This information could include technical inaccuracies or typographical errors. Changes are periodically made to the information herein; these changes will be incorporated in new editions of the publication. IBM may make improvements and/or changes in the product(s) and/or the program(s) described in this publication at any time without notice.

Any references in this information to non-IBM Web sites are provided for convenience only and do not in any manner serve as an endorsement of those Web sites. The materials at those Web sites are not part of the materials for this IBM product and use of those Web sites is at your own risk.IBM may use or distribute any of the information you supply in any way it believes appropriate without incurring any obligation to you. Information concerning non-IBM products was obtained from the suppliers of those products, their published announcements or other publicly available sources. IBM has not tested those products and cannot confirm the accuracy of performance, compatibility or any other claims related to non-IBM products. Questions on the capabilities of non-IBM products should be addressed to the suppliers of those products. This information contains examples of data and reports used in daily business operations. To illustrate them as completely as possible, the examples include the names of individuals, companies, brands, and products. All of these names are fictitious and any similarity to the names and addresses used by an actual business enterprise is entirely coincidental.

Any performance data contained herein was determined in a controlled environment. Therefore, the results obtained in other operating environments may vary significantly. Some measurements may have been made on development-level systems and there is no guarantee that these measurements will be the same on generally available systems. Furthermore, some measurement may have been estimated through extrapolation. Actual results may vary. Users of this document should verify the applicable data for their specific environment.

COPYRIGHT LICENSE:

This information contains sample application programs in source language, which illustrate programming techniques on various operating platforms. You may copy, modify, and distribute these sample programs in any form without payment to IBM, for the purposes of developing, using, marketing or distributing application programs conforming to the application programming interface for the operating platform for which the sample programs are written. These examples have not been thoroughly tested under all conditions. IBM, therefore, cannot guarantee or imply reliability, serviceability, or function of these programs.

© Copyright International Business Machines Corporation 2012. All rights reserved. Note to U.S. Government Users Restricted Rights -- Use, duplication or disclosure restricted by GSA ADP Schedule Contract with IBM Corp.

This document was created or updated on March 8, 2012.

Send us your comments in one of the following ways:

Use the online Contact us review form found at:

ibm.com/redbooks

Send your comments in an e-mail to:

redbook@us.ibm.com

Mail your comments to:

IBM Corporation, International Technical Support Organization

Dept. HYTD Mail Station P099

2455 South Road

Poughkeepsie, NY 12601-5400 U.S.A.

This document is available online at http://www.ibm.com/redbooks/abstracts/tips0843.html .

Trademarks

IBM, the IBM logo, and ibm.com are trademarks or registered trademarks of International Business Machines Corporation in the United States, other countries, or both. These and other IBM trademarked terms are marked on their first occurrence in this information with the appropriate symbol (or), indicating US registered or common law trademarks owned by IBM at the time this information was published. Such trademarks may also be registered or common law trademarks in other countries. A current list of IBM trademarks is available on the Web at http://www.ibm.com/legal/copytrade.shtml

The following terms are trademarks of the International Business Machines Corporation in the United States, other countries, or both:

BladeCenter®
Calibrated Vectored Cooling™
Express Storage™
IBM Systems Director Active Energy Manager™
IBM®
Redbooks®
Redpaper™
Redbooks (logo)®
ServerProven®
ServicePac®
System Storage®
System x®

The following terms are trademarks of other companies:

Intel Centrino, Intel Inside, Intel Xeon, Intel, Intel Iogo, Intel Inside Iogo, and Intel Centrino Iogo are trademarks or registered trademarks of Intel Corporation or its subsidiaries in the United States and other countries.

LTO, Ultrium, the LTO Logo and the Ultrium logo are trademarks of HP, IBM Corp. and Quantum in the U.S. and other countries.

Microsoft, Windows, and the Windows logo are trademarks of Microsoft Corporation in the United States, other countries, or both.

Other company, product, or service names may be trademarks or service marks of others.